## TECHNICAL DATA

# MQ-4 GAS SENSOR

### **FEATURES**

- \* High sensitivity to CH<sub>4</sub>, Natural gas.
- \* Small sensitivity to alcohol, smoke.

### **APPLICATION**

They are used in gas leakage detecting equipments in family and industry, are suitable for detecting of CH<sub>4</sub>,Natural gas.LNG, avoid the noise of alcohol and cooking fumes and cigarette smoke.

#### **SPECIFICATIONS**

#### A. Standard work condition

Symbol	Parameter name	Technical condition	Remarks
Vc	Circuit voltage	5V±0.1	AC OR DC
$V_{H}$	Heating voltage	5V±0.1	ACOR DC
$P_{L}$	Load resistance	20K Ω	
R <sub>H</sub>	Heater resistance	33 Ω ±5%	Room Tem
Рн	Heating consumption	less than 750mw	

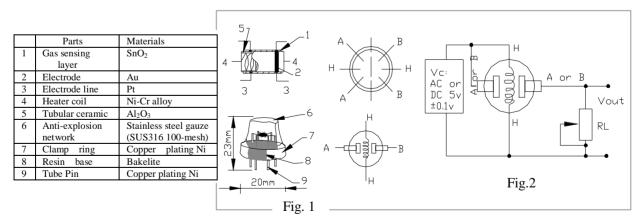
#### B. Environment condition

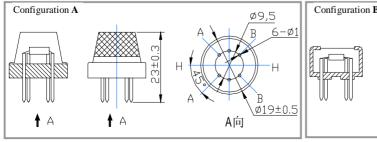
Symbol	Parameter name	Technical condition	Remarks
Tao	Using Tem	-10°C-50°C	
Tas	Storage Tem	-20°C-70°C	
$R_{H}$	Related humidity	less than 95% Rh	
$O_2$	Oxygen concentration	21%(standard condition)Oxygen	minimum value is
		concentration can affect sensitivity	over 2%

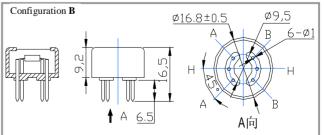
C. Sensitivity characteristic

Symbol	Parameter name	Technical parameter	Ramark 2
Rs	Sensing Resistance	10K Ω - 60K Ω	Detecting concentration
		(1000ppm CH <sub>4</sub> )	scope:
			200-10000ppm
α			CH <sub>4</sub> , natural gas
(1000ppm/	Concentration slope rate	≤0.6	
5000ppm CH <sub>4</sub> )			
Standard	Temp: $20$ °C $\pm 2$ °C	Vc:5V±0.1	
detecting	Humidity: 65%±5%	Vh: 5V±0.1	
condition			
Preheat time	Over 24 h	nour	

D. Strucyure and configuration, basic measuring circuit







Structure and configuration of MQ-4 gas sensor is shown as Fig. 1 (Configuration A or B), sensor composed by micro AL<sub>2</sub>O<sub>3</sub> ceramic tube, Tin Dioxide (SnO<sub>2</sub>) sensitive layer, measuring electrode and heater are fixed into a crust made by plastic and stainless steel net. The heater provides necessary work conditions for work of sensitive components. The enveloped MQ-4 have 6 pin ,4 of them are used to fetch signals, and other 2 are used for providing heating current.

Electric parameter measurement circuit is shown as Fig.2

## E. Sensitivity characteristic curve

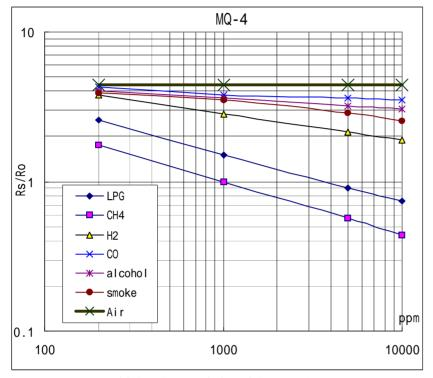


Fig.3 is shows the typical sensitivity characteristics of the MQ-4 for several gases. in their: Temp:  $20^{\circ}\text{C}$ , Humidity: 65%, O<sub>2</sub> concentration 21% RL= $20\text{k}\,\Omega$ Ro: sensor resistance at 1000ppm of CH<sub>4</sub> in the clean air. Rs:sensor resistance at various concentrations of gases.

Fig.2 sensitivity characteristics of the MQ-4

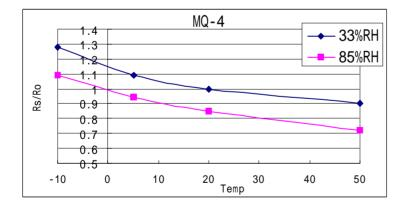


Fig.4 is shows the typical dependence of the MQ-4 on temperature and humidity. Ro: sensor resistance at 1000ppm of CH<sub>4</sub> in air at 33%RH and 20 degree.

Rs: sensor resistance at 1000ppm of CH<sub>4</sub> in air at different temperatures and humidities.

## SENSITVITY ADJUSTMENT

Resistance value of MQ-4 is difference to various kinds and various concentration gases. So, When using this components, sensitivity adjustment is very necessary. we recommend that you calibrate the detector for 5000ppm of CH<sub>4</sub> concentration in air and use value of Load resistance ( $R_L$ ) about  $20K \Omega (10K \Omega)$  to  $47K \Omega$ ).

When accurately measuring, the proper alarm point for the gas detector should be determined after considering the temperature and humidity influence.